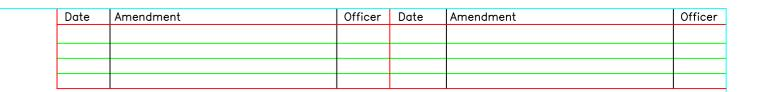
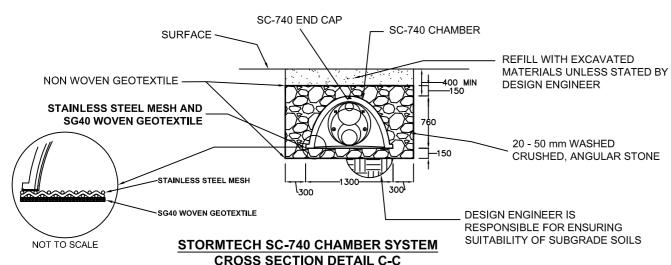
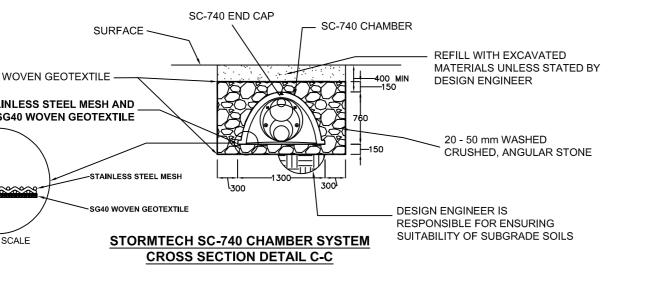
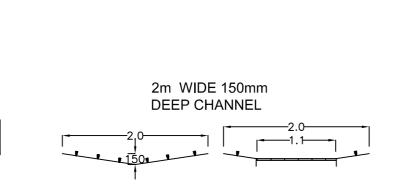
Council's Standard Drawings are currently being reviewed and revised and are provided as a guide only. The Standard Drawings are to be read in conjunction with Council's Infrastructure Specifications and if there is potential conflict between Drawings and Specifications, the requirements in the Specifications take precedence.









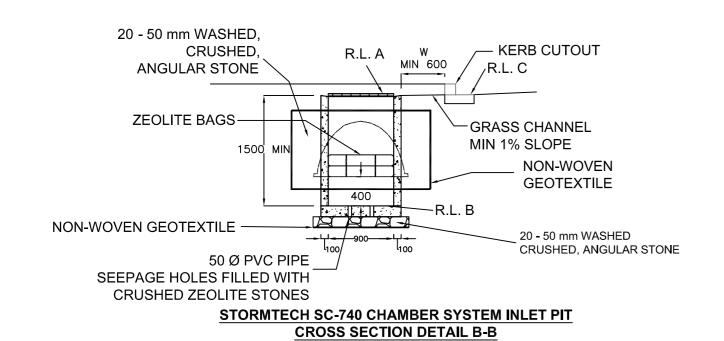
KERB CUTOUT

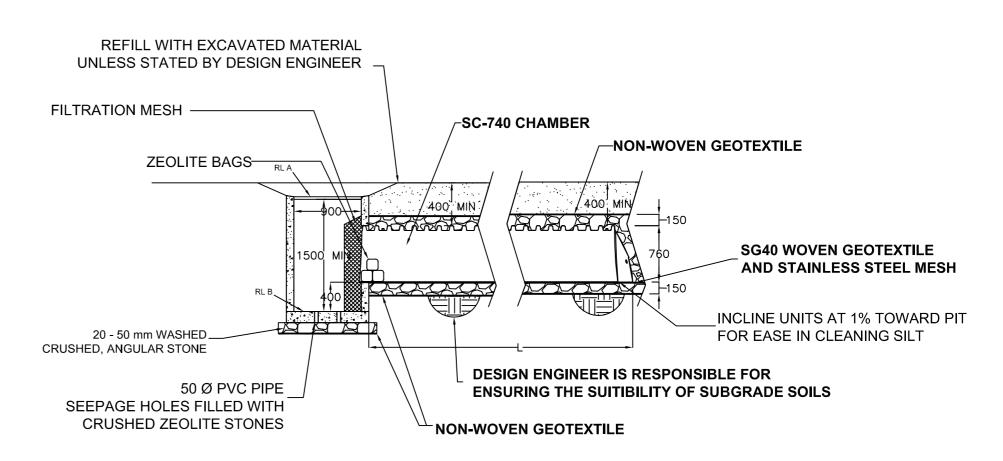
'SA' Kerb

MINIMUM 2m CUTOUT

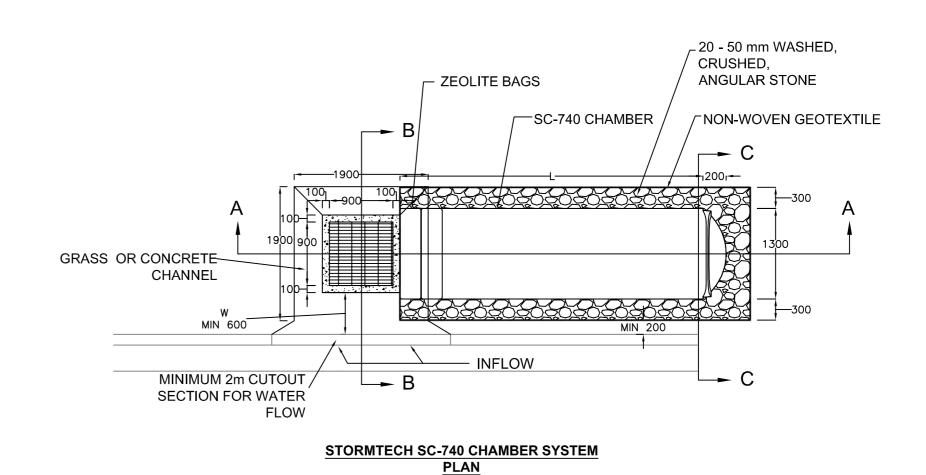
SECTION FOR WATER

**GRASS OR CONCRETE CHANNEL** 





## STORMTECH SC-740 CHAMBER SYSTEM **CROSS SECTION DETAIL A-A**



NOTE: ALL PITS TO BE INSTALLED WITH LITTER BASKETS

© PORT STEPHENS COUNCIL 2007

DATUM	SCALES						
A.H.D.	Plan	-0.5	0	0.5	1	1.5	2
SSM 107124		−0.5 Hor.	0	0.5	1	1.5	2
R.L 19.716	Cross. S	Sect0.5 Vert.	0	0.5	1	1.5	2

SURVEY: M Hana Jan '07 DESIGNED: S Budden Jan '07 CHECKED: N Sivabalan Jan '07



STANDARD INFILTRATION DRAINAGE SYSTEM TYPE 2

FILE AL.	N OF CHEETC	CUEET N	
==	No OF SHEETS:	SHEET No:	
PSC2005-2540	3	2	
SHEET DESCRIPTION:	PLAN No:		
PLAN AND CROSS SE	CCTION	D 133	
FILE: M:\.lohs\Nels\92	P\D 133-02		A2